POD301J 30-INCH SINGLE BUILT-IN OVEN

PROFESSIONAL SERIES





FEATURES & BENEFITS

- \bigstar SoftClose $^{\circledR}$ door ensures ultra smooth closing of the oven
- 🖈 Fastest preheat in the luxury segment
- ★ Largest commercial style rotisserie with 12 pound capacity
- 🖈 Maxbroil, the largest, most powerful broil element on the market
 - 2 Full Access® telescopic racks
 - -No preheat Speed Convection mode

ACCESSORIES (OPTIONAL)



TLSCPRCK30 30-Inch Oven Telescopic Rack

GENERAL PROPERTIES

Modes

(14) Bake, Roast, True Convection, Convection Roast, No Preheat Speed Convection, Warm, Dehydrate, Rotisserie, Maxbroil®, Max Convection Broil, Cook Control™ Probe, Self Clean, Sabbath, Fast Preheat

. ,	
Cleaning Type	Self Clean
Telescopic Rack(s)	2
Illumination Type	Halogen with SoftLight Function
Interior Lights	4
OVEN PERFORMANCE	
Bake Element Wattages	2,000 W
5 11 = 1 111	



-	
TECHNICAL DETAILS	
Watts (W)	7,300 W
Circuit Breaker (A)	30 A
Volts (V)	240 / 208 V
Frequency (Hz)	60 Hz
Plug Type	Fixed Connection, No Plug
Conduit	66" Flexible 4-Wire
Energy Source	Electric

DIMENSIONS & WEIGHT	
Overall Appliance Dimensions (HxWxD) (in)	29 ¹ / ₁₆ " × 29 ³ / ₄ " × 23 ⁷ / ₈ "
Required Cutout Size (HxWxD) (in)	28 1/4" x 28 1/2" x 24"
Oven Cavity Size (cu. ft.)	4.7 cu. ft.
Overall Oven Interior Dimensions (HxWxD) (in)	17 7 /8" x 25" x 17 7 /8"
Usable Oven Interior Dimensions (HxWxD) (in)	14 3/8" × 22 3/4" × 17 1/4"
Net Weight (lbs)	166 lbs

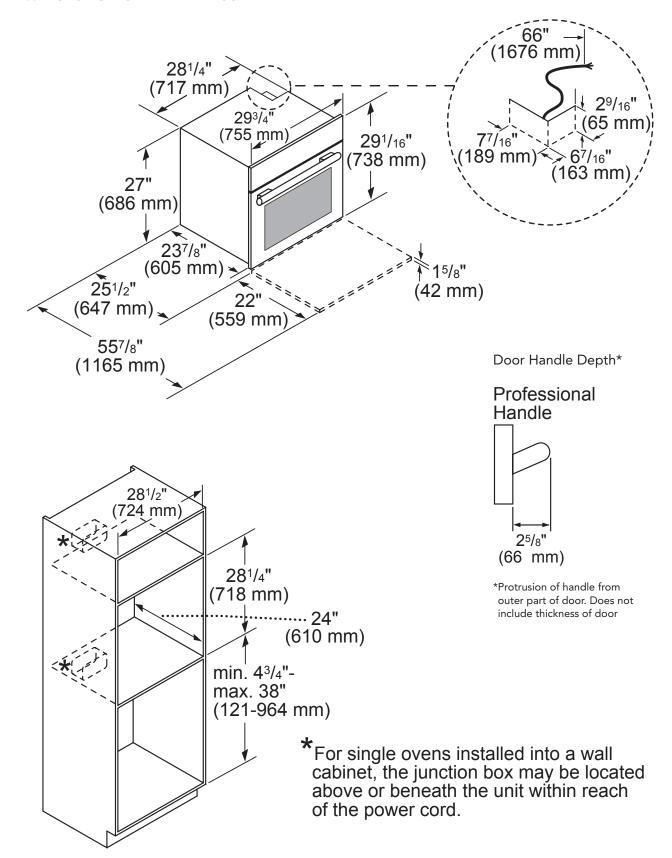
ACCESSORIES (INCLUDED)

2 Telescopic and 1 Standard Oven Rack, Temperature Probe, Broiler Pan, Rotisserie

WARRANTY		
Limited Warranty Parts and Labor	2 Year	

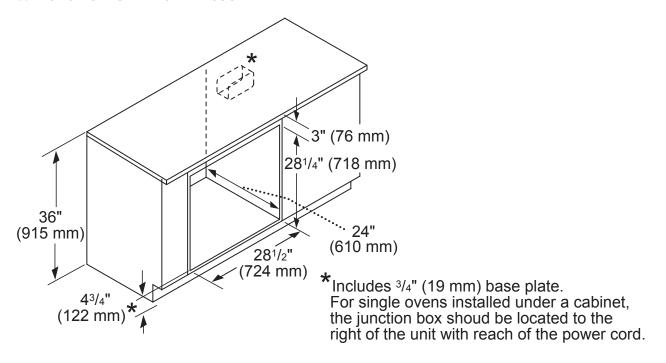


30-INCH SINGLE OVEN—WALL-MOUNTED



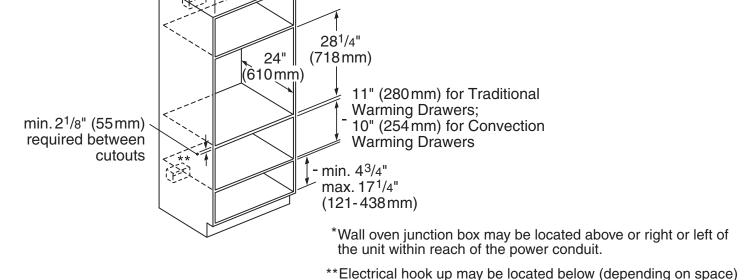


30-INCH SINGLE OVEN—UNDER-COUNTER



30-INCH SINGLE OVEN OVER WARMING DRAWER

´28¹/2[™] (724mḿ



or next to the drawer within the reach of the power cord.

These warranties give you specific legal rights and you may have other rights that vary from state to state. Full warranty and limited warranty from date of installation. For complete warranty details, refer to your Use & Care manual, or ask your dealer.

Specifications are for planning purposes only. Refer to installation instructions and consult your countertop supplier prior to making counter opening. Consult with a heating and ventilation

rengineer for your specific ventilation requirements. For the most detailed information, refer to installation instructions accompanying product or write to Thermador indicating the model number. Specifications are correct at time of printing. Thermador reserves the right to change product specifications or design without notice. Some models are certified for use in Canada. Thermador is not responsible for products that are transported from the U.S. for use in Canada.